

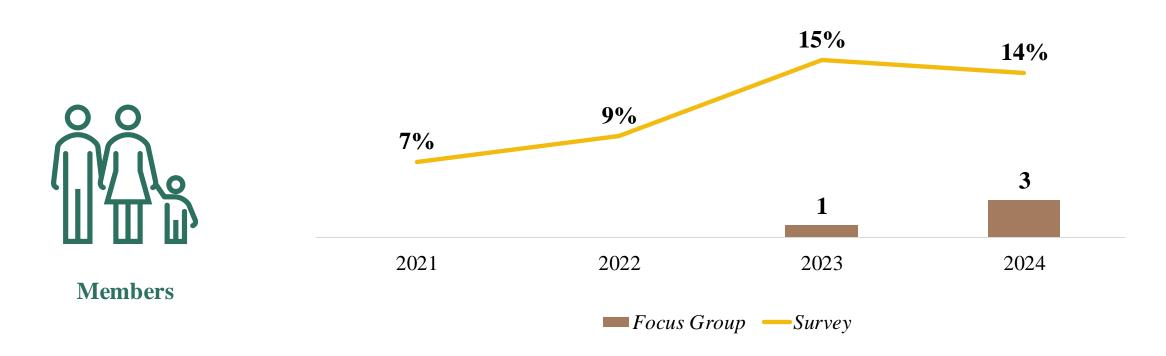
# 2024 TransLink

### **NEMT Program Evaluation Findings Trend Report**

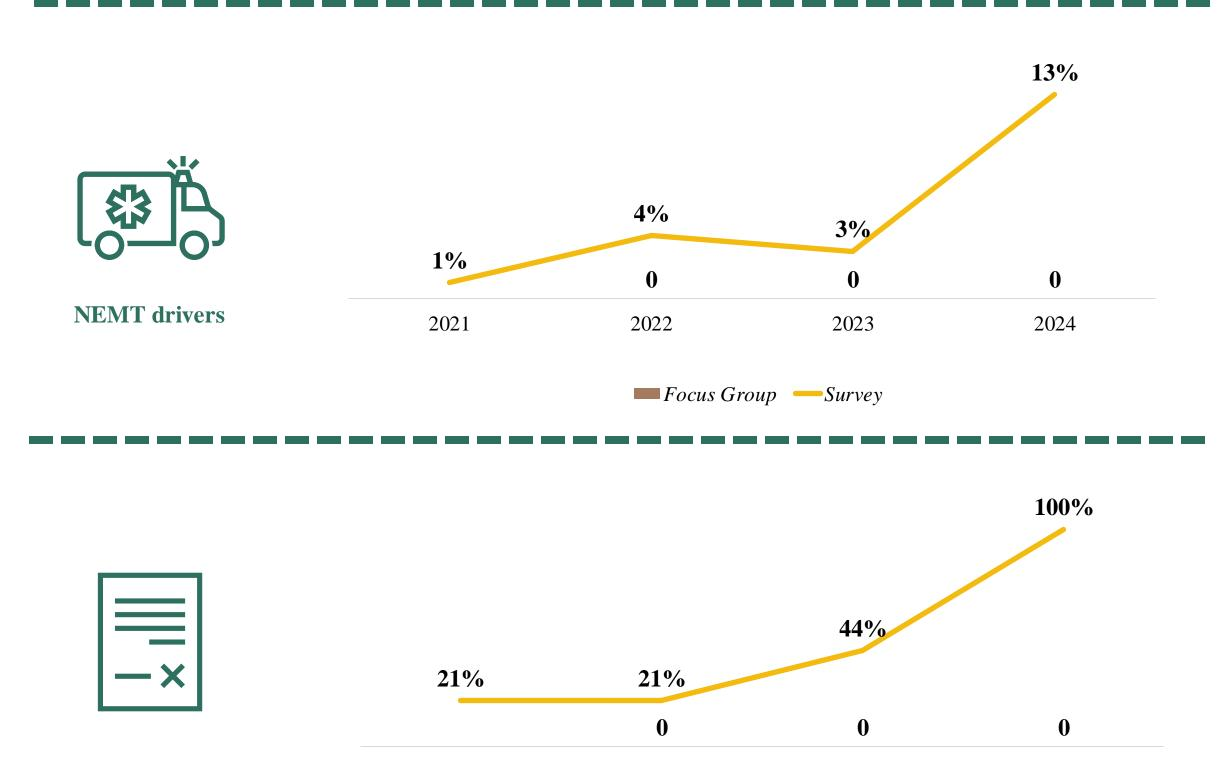
CareOregon, in partnership with TransLink, evaluated the Non-Emergency Medical Transportation (NEMT) program. The NEMT program provides transportation services for Jackson Care Connect Medicaid members.

The evaluation and survey included the following stakeholders: members, NEMT drivers, and NEMT providers. NEMT providers contract, hire and manage NEMT drivers. Stakeholders incorporated members who utilized the NEMT services, drivers who were active at the time of the survey, and providers that were under contract at the time of the survey. Focus groups were also offered to all stakeholders. Focus groups were offered to drivers and providers starting in 2022 and to members starting in 2023.

This report is looking at trends from 2021, 2022, 2023, and 2024. Some questions had data from 2021, but not all, as the survey questions became more consistent in 2022 and more recent years.



### **SURVEY & FOCUS GROUP PARTICIPATION RATES**



2021

**NEMT providers** 

*Focus Group Survey* 

2023

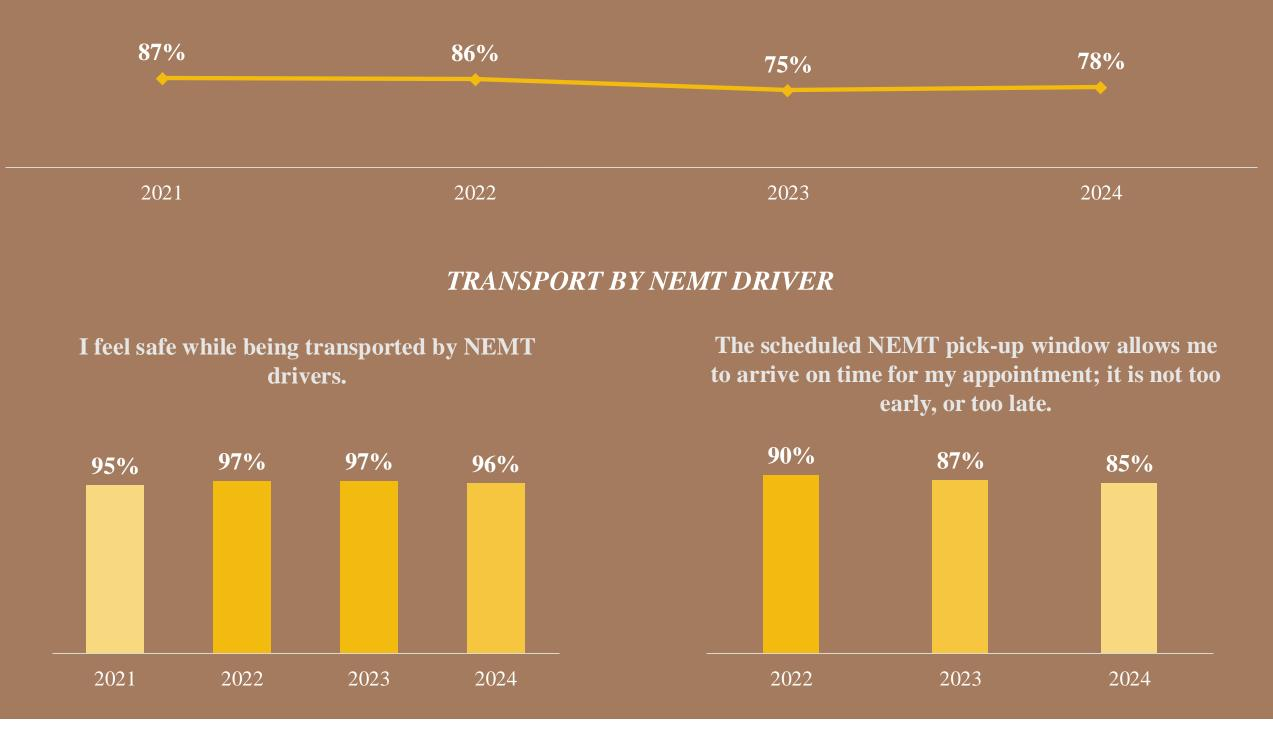
2024

2022

# **MEMBERS**

#### **SATISFACTION**

Satisfaction with the NEMT program. Percentages are based on "mostly satisfied" and "very satisfied" responses.



## **NEMT DRIVERS**

#### **SATISFACTION**

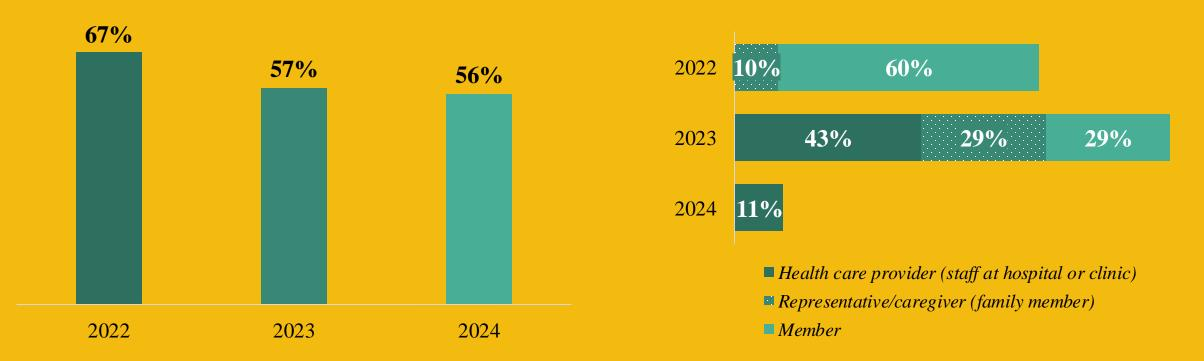
#### **Positive experience with driving for the NEMT**

**program.** Percentages based on "mostly going well" and "going well" responses.

#### **DISCRIMINATION**

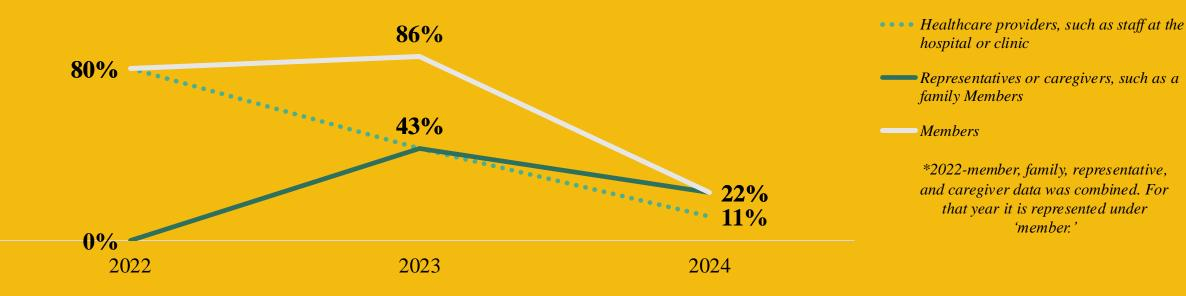
# NEMT drivers have felt discriminated against the following groups while transporting members.

Percentages based on participants marking multiple selections.



#### **REQUESTS OUTSIDE OF TRANSPORTATION NEEDS**

**The following groups have asked NEMT drivers to help a member with something beyond transportation needs.** *Percentages based on participants marking multiple selections.* 



# **NEMT PROVIDERS**

### **SATISFACTION**

**NEMT providers' satisfaction rates and feelings of value while working with the NEMT program.** *Percentages are a combination of 'agree/satisfied' and 'mostly agree/satisfied' responses.* 



### TRIP ASSIGNMENTS

Percentages based on "mostly agree" and "agree" responses.





2024

94%

100%

2024



2024

**SUPPORT** 

94%

